



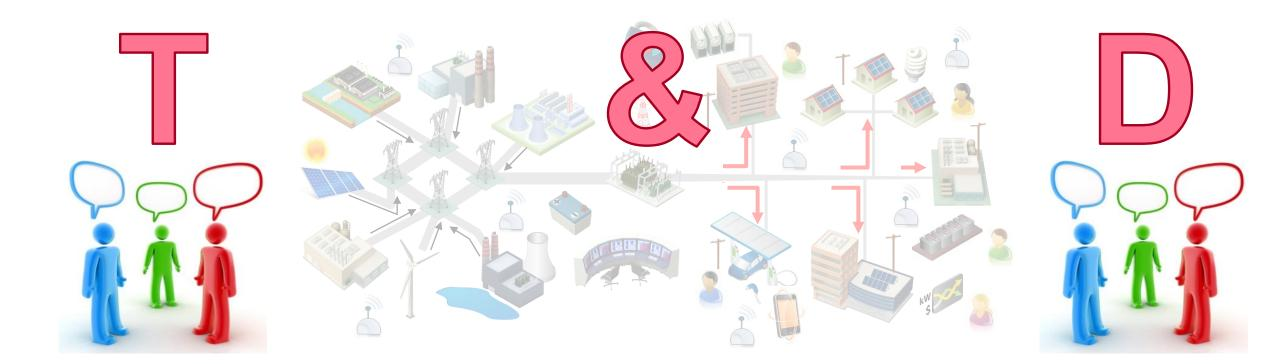
EPRI Transmission and Distribution Coordination Initiatives

Alison O'Connell

Distribution Operations and Planning EPRI, Ireland

> IRED, Vienna 18th October 2018

EPRI's Integrated Grid

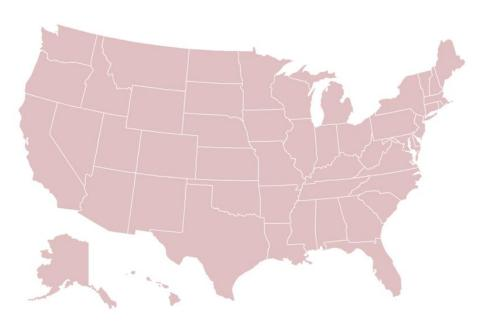


A Power System that is Highly **Flexible**, **Resilient** and **Connected** and Optimizes Energy Resources



Two Parallel EPRI Efforts

<u>U.S.</u>











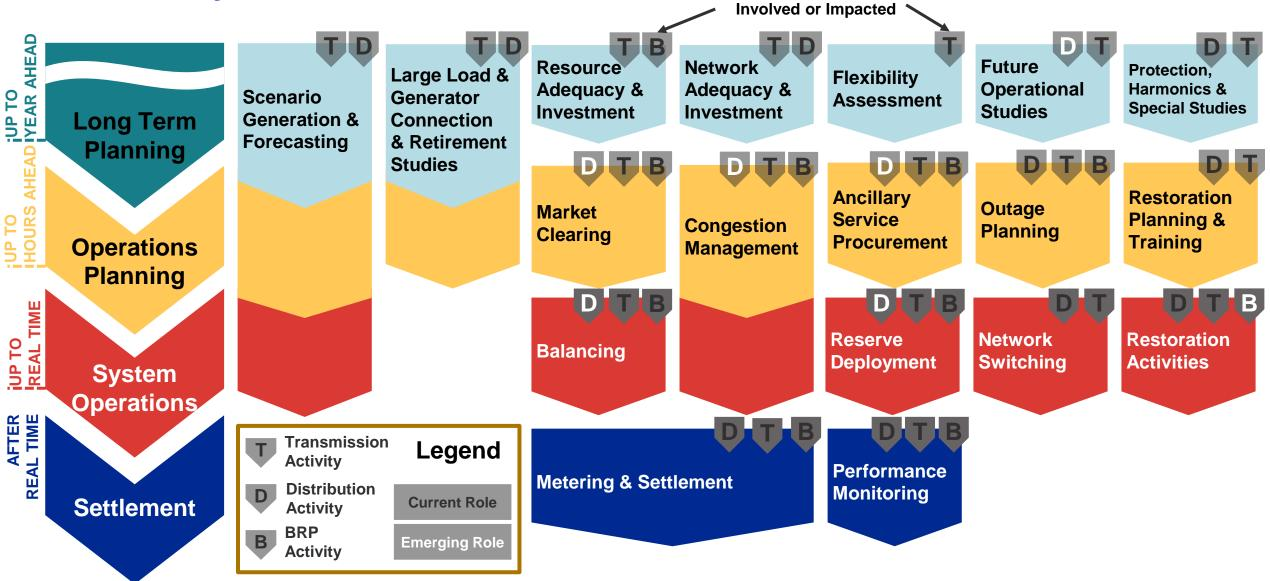


Project Overview

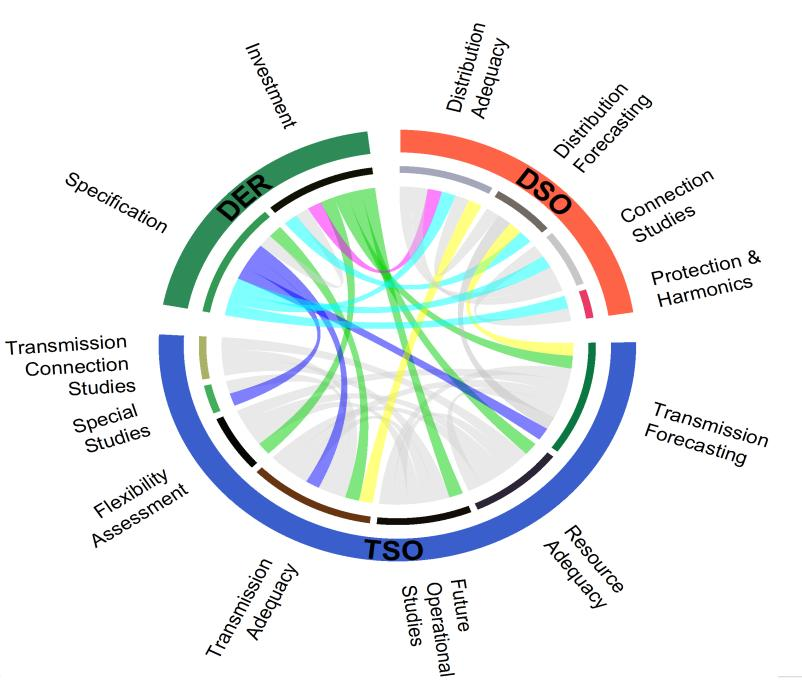
- <u>Objective</u>: Enable responsible entities to efficiently and effectively conduct their duties in planning & operations across the T&D interface.
- <u>Focus/stakeholders</u>: Transmission utilities/TSOs, distribution utilities/DSOs, and balance responsible parties
- Approach:
 - Review vital functions needed to plan & operate a power system with DERs.
 - Catalog current state and gaps associated with existing processes.
- Deliverables:
 - Specify data exchange needed for grid ops & planning with DERs.
 - Propose architectural framework and develop guidelines for T&D coordination.



Power System Functions and Roles

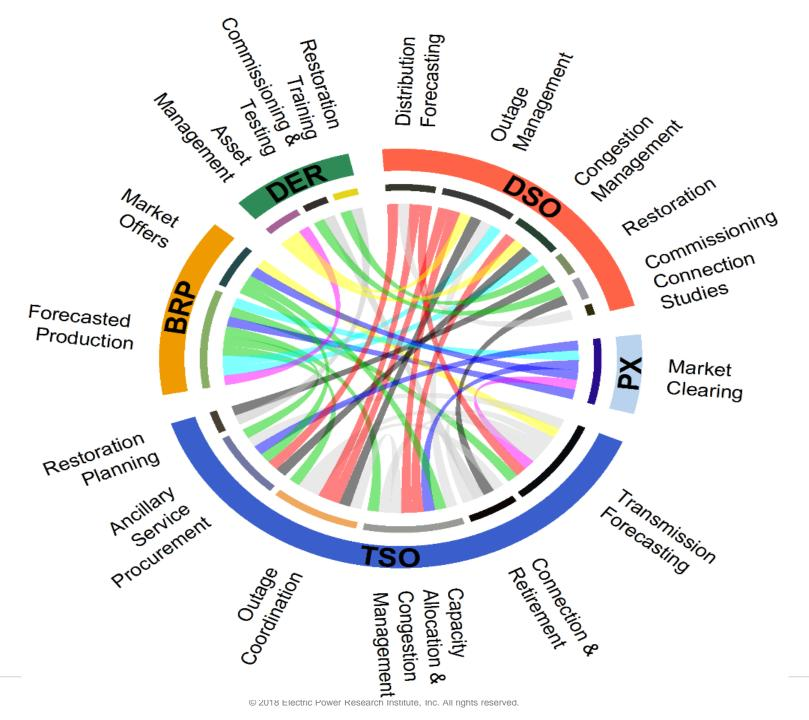






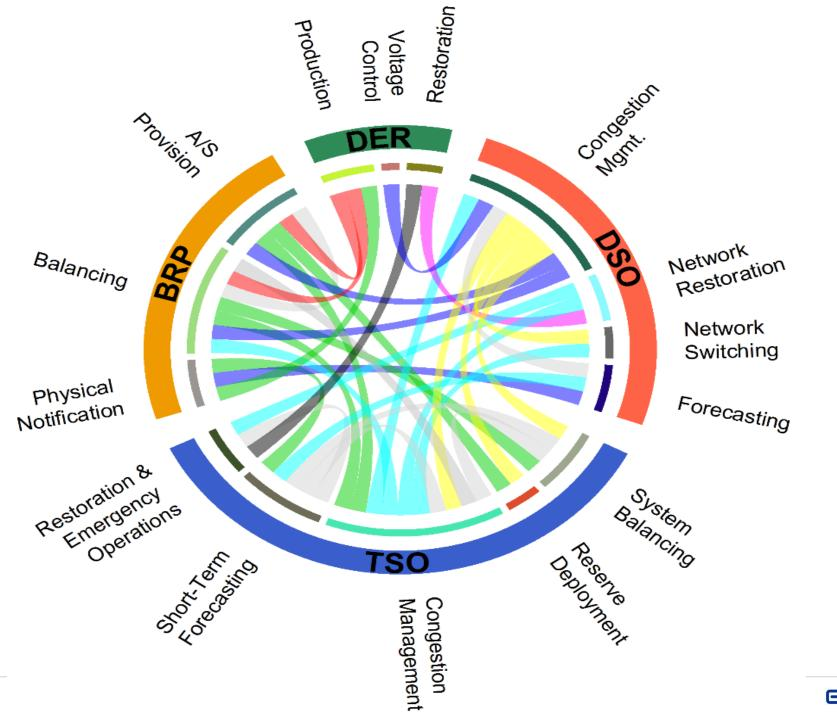








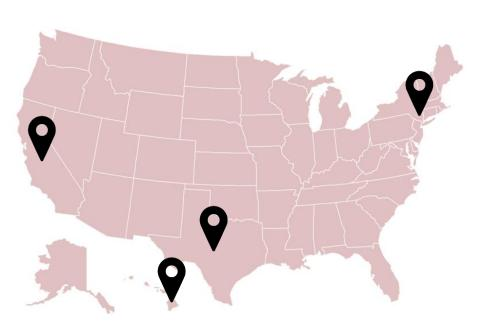






Ongoing Initiatives

<u>U.S.</u>



- FERC orders and proposals
- New York NYISO roadmap
- California DR, DER, market integration
- Texas ERCOT DER integration
- Hawaii HECO programs



- European Network Codes
- ENTSO-e + DSO Group Initiatives
- Germany National Processes
- Netherlands ETPA
- SmartNet H2020 multiple partners



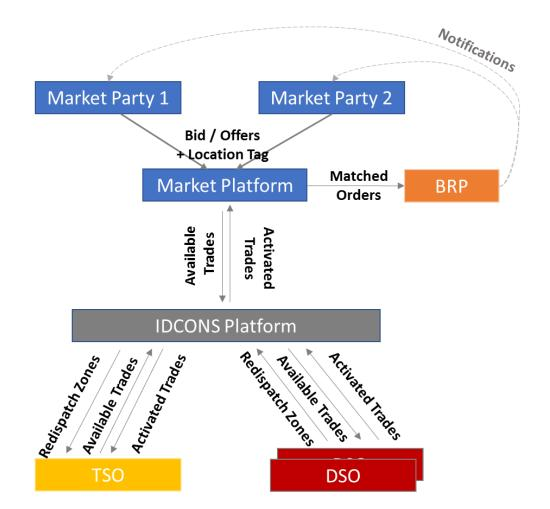
Europe – Network Codes

- System Operations Guidelines
 - Released in 2017, in force from 2019
 - Includes provisions for mandatory data sharing between TSOs and DSOs
- Generation and Load Data Provision Methodology (GLDPM) established to collect planning timeframe data on generation and load composition, including from DER



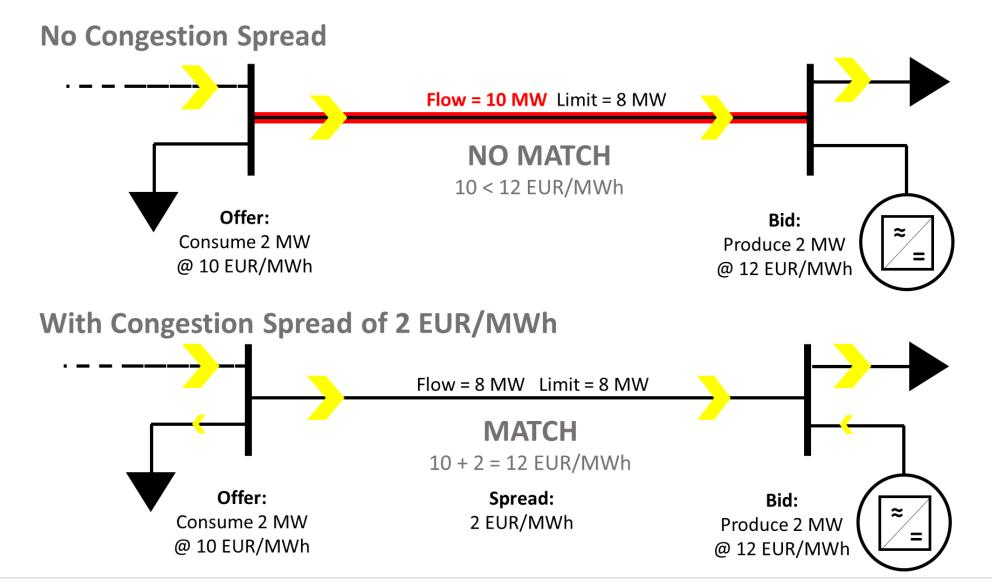
Netherlands – Tennet, Stedin, ETPA

- Market based pilot project for congestion management launched
- TSO and DSO jointly managing congestion using DER
- IDCONS platform to forecast congestion and identify potential remedies from multiple markets
- Congestion spread principle





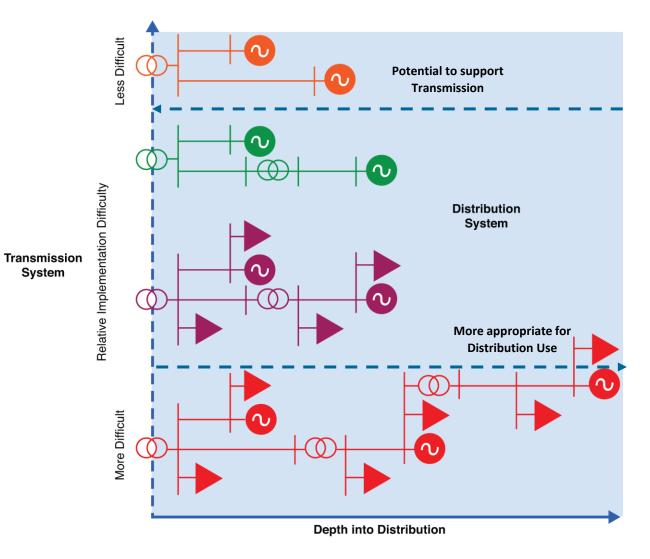
Netherlands – Tennet, Stedin, ETPA





Reactive Power Control

- Initiatives in:
 - Ireland
 - UK
 - Germany
 - Spain
- Leveraging Dx connected uDER to manage Tx voltage



Source: Tony Hearne, ESB Networks



FERC – DER NOPR Workshop

DER split from FERC NOPR on Storage

- Order 841 for storage route to market could extend to DER

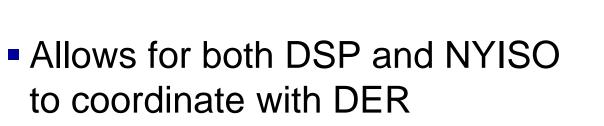
April 2018 workshop on DER integration

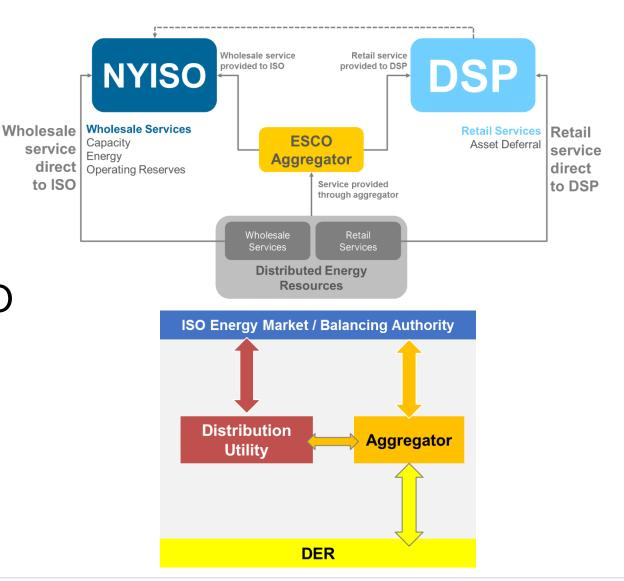
- Economic Dispatch, Pricing, and Settlement of DER Aggregations
- Discussion of Operational Implications of DER Aggregation with State and Local Regulators
- Participation of DERs in RTO/ISO Markets
- Collection and Availability of Data on DER Installations
- Incorporating DERs in Modeling, Planning and Operations Studies
- Coordination of DER Aggregations Participating in RTO/ISO Markets
- Ongoing Operational Coordination



New York

- DER Roadmap 2017
- DER Market Integration 2018
- Metering Study 2018







NYSIO – Future DER Participation

Future Wholesale DER Participation									
		Capacity	Energy	Ancillary Services					
Reliability	Dispatchable	 Special Case Resource (SCR) Program Manual Activation Received Capacity Payment 	 Emergency Demand Response (EDR) Program Manual Activation Voluntary Load Reduction 						
	Non- D	Load Modifier Self managed load obligation reduction	Price Capped Load Bid Day Ahead economic load procurement						
Economic	Dispatchable in Real Time	 Behind The Meter Net Generation Comparable to a generator Integrated into capacity and energy market (with must-offer obligation) 							
		 Dispatchable Distributed Energy Resource Comparable to a generator Integrated into capacity and energy market (with must-offer obligation) Flexible performance and payment options 							



ERCOT – DREAM Initative

- Concept paper released in 2015
- Stakeholder group including DER, Transmission, Distribution, Market Parties

Three proposals for market participation

- DER Minimal
- DER Light
- DER Heavy

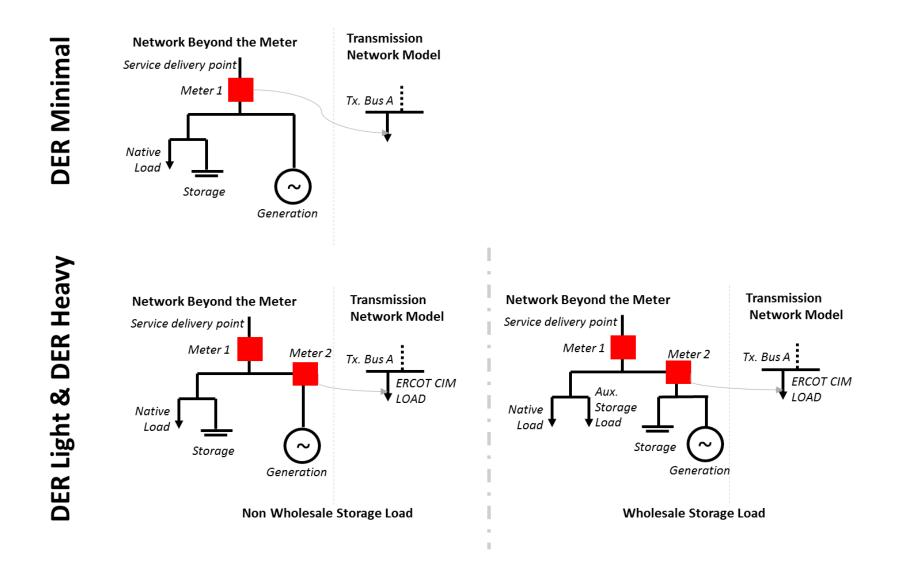
DER is <10MW and connected <60kV. Does not include DR</p>



ERCOT - Market Integration Options

Features	DER Minimal	DER Light	DER Heavy
Energy Settled at:	Load Zone SPP	Price at Local electrical bus(es)	Logical Resource Node (price at Local electrical bus(es))
Energy Market Participation	Self-responding	Self-responding	SCED-dispatched
Ancillary Service Market Participation	Not eligible	Not eligible	Eligible
Aggregation Allowed?	N/A	Yes	Yes
Metering Required	Single meter OK (15-minute revenue quality) at POI	Separate (dual) metering for Generation and native Load	Separate (dual) metering for Generation and native Load
Telemetry or telemetry-light to and from ERCOT	Not required	Real-time or near real-time with multiple attributes	Real-time or near real- time with multiple attributes
COP, Outage Schedule, Offers/Bids, etc.	N/A	Possible "light" version required	Required
CRR/PTP Implications	© 2018 Electric Power Research Institu	None Ite, Inc. All rights reserved.	

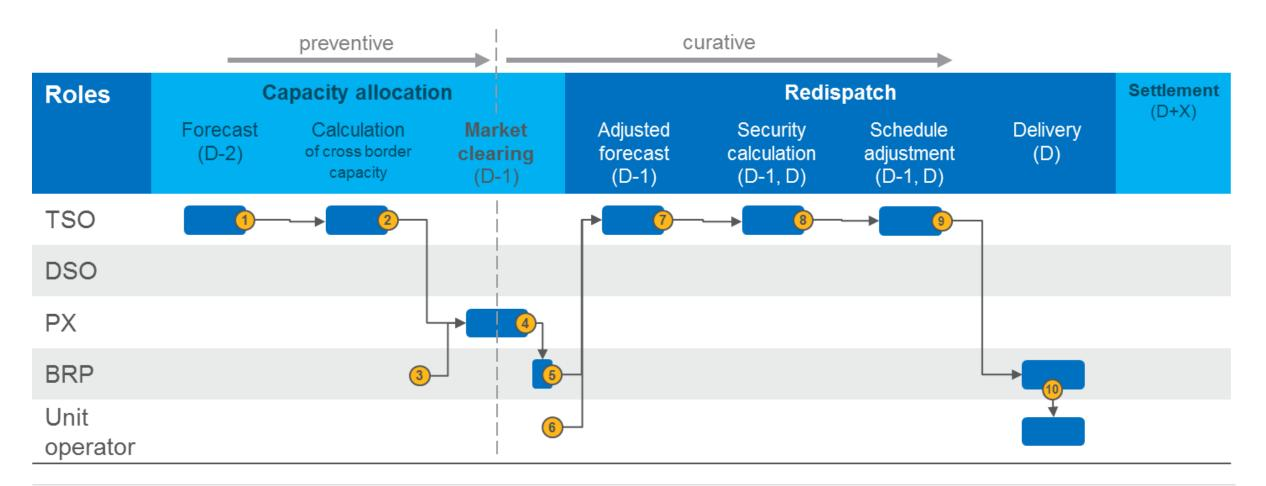
ERCOT – The Importance of Metering Configuration





Example: Capacity Allocation & Redispatch

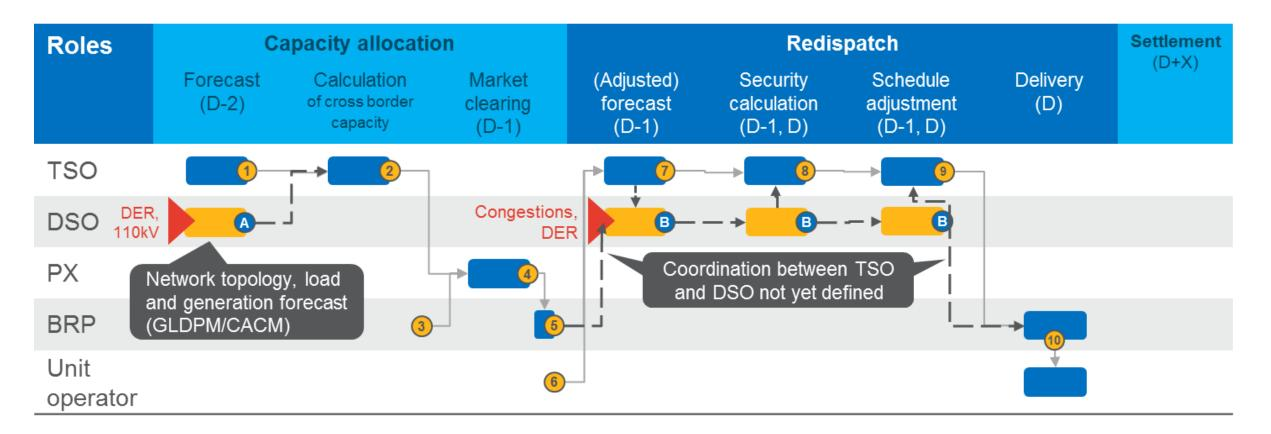
Current Process





Example: Capacity Allocation & Redispatch

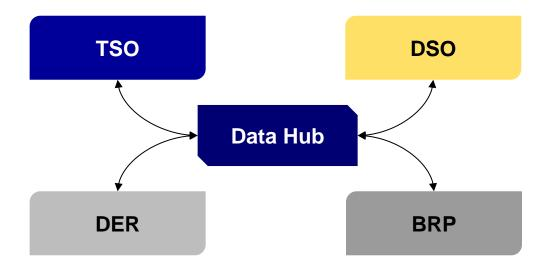
Example of Potential Future Process – Curative Approach



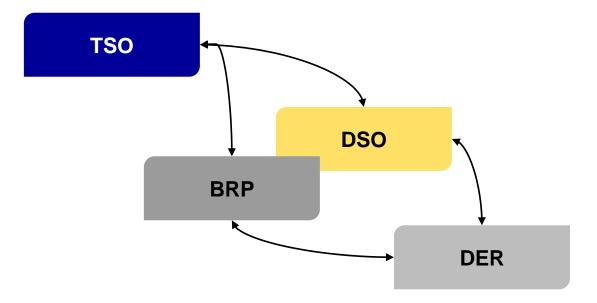


Data Exchange: Main Options Under Consideration

Centralised Data Hub



Cascade Data Flow



Key Considerations:

- Data Exchange Requirements
- Comms. & IT Hardware
- Data Protection & Cyber Security

- Business models
- Data Types



Example: Long Term Data Objects

Data Object	Required By	For Function	At Resolution	When DER Reaches
DER Capacity Forecast	TSO, DSO, BRP	All	Hourly by primary substation	DER Capacity > size of peaking plant
DER Production Forecast	TSO, DSO, BRP	All	Hourly by primary substation	DER Capacity > size of peaking plant
DER Type	TSO, DSO, BRP	All		DER Capacity > size of peaking plant
DER Settings Configuration	TSO, DSO	Network Adequacy, Connection Studies, Protection, Harmonics & Special Studies		DER Capacity > size of mid merit plant
Demand Forecast	TSO, DSO, BRP	All	Hourly by primary substation	
DER Location	TSO, DSO, BRP	All		DER Capacity > size of peaking plant
DER Controllability	TSO, DSO, BRP	Future Operational Studies, Flexibility Assessment, Network Adequacy		DER providing ancillary services or redispatch
DER Electrical Properties	TSO, DSO	Network Adequacy		DER Capacity > size of mid merit plant
DER Voltage Control Capability	TSO, DSO	Network Adequacy, Connection Studies,		DER Capacity > size of mid merit plant
DER Dispatch Limits	TSO, DSO	Future Operational Studies, Flexibility Assessment		DER providing ancillary services or redispatch
DER Reserve Capability	TSO	Future Operational Studies, Flexibility Assessment		DER providing ancillary services or redispatch



Forthcoming Deliverables

- US work
 - Interim report Q4 2018
 - Final report Q1 2019
- European work
 - Whitepaper Q1 2019





Together...Shaping the Future of Electricity

